BUDGET PRESENTATION

FY 2008-2009

Louisiana Board of Regents Finance Committee
October 22, 2008

Wendy C. Simoneaux, CPA, CGFM
Associate Commissioner for Finance and
Administration

1



LSU System • SU System • UL System • LCTC System

Unrestricted Operating Budget Comparison (In Millions of \$)

Fund Sources	FY 2008-2009	FY 2007-2008*	Difference	%Difference**
State General Fund	\$1,476.7	\$1,438.6	\$38.1	2.65%
Statutory Dedicated Funds	\$138.3	\$160.0	(\$21.7)	(13.56%)
Total State Funds	\$1,615.0	\$1,598.6	\$16.4	1.03%
Self-Generated Funds	\$772.0	\$746.7	\$25.3	3.39%
Interagency Transfer Funds	\$424.7	\$422.5	\$2.2	.52%
Federal Funds	\$ 93.0	\$151.8	(\$58.8)	(38.7%)
Total Unrestricted Operating Budget	\$2,904.7	\$2,919.6	(\$14.9)	(.51%)

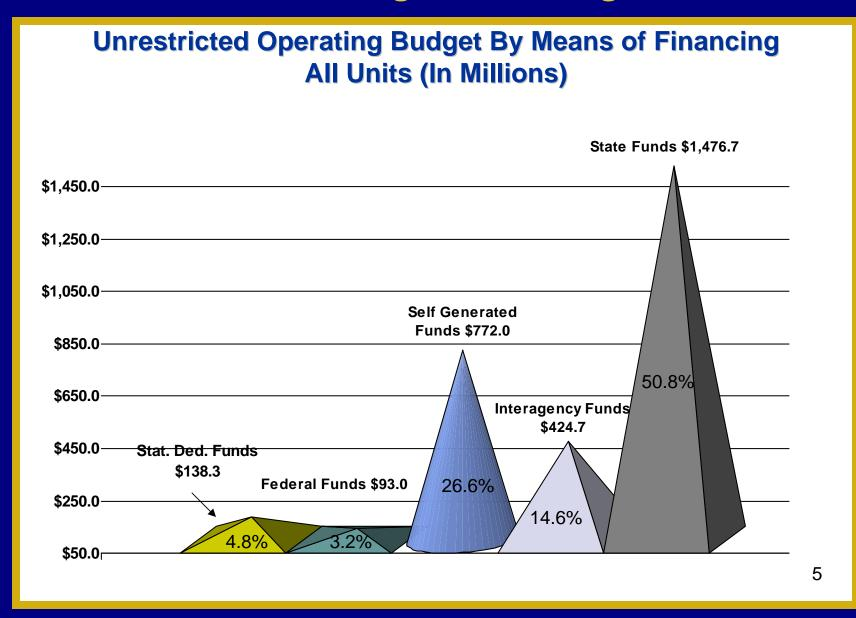
^{*}Includes Supplemental Appropriation in the 2008 Legislative Session.

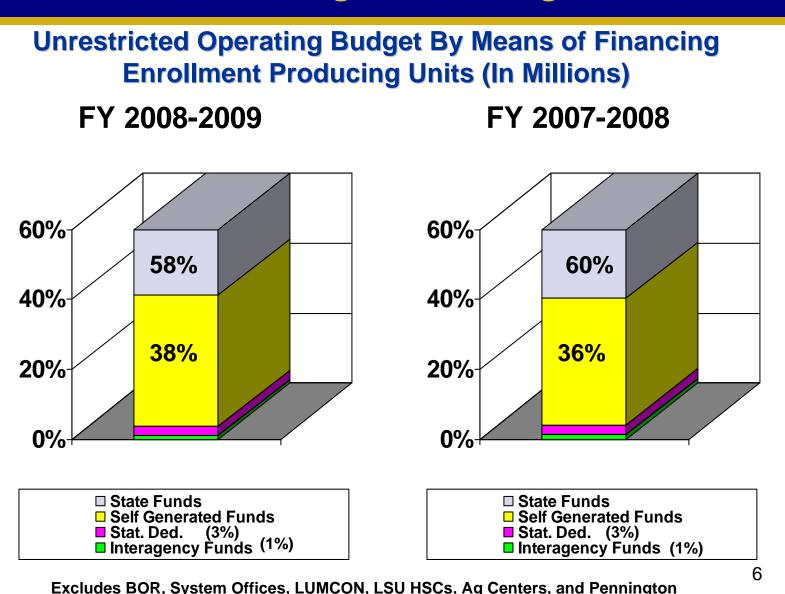
In addition, there were \$.3 of interim emergency board appropriations in FY 2007-2008.

^{**}Total Percentage difference excluding federal funds taken "off-budget" = 1.2%

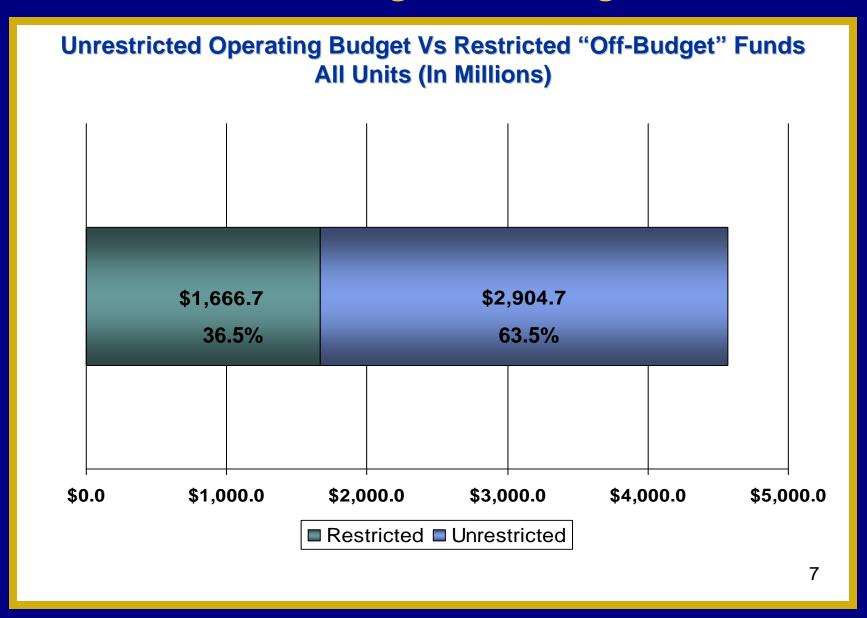
FY 2008-2009 Statutory Dedicated Funds (In Millions of \$)

Higher Education Initiatives Fund	\$.313
Support Education in Louisiana First (SELF)	\$ 53.8
Tobacco Tax Health Care Fund	\$ 27.8
Calcasieu Parish Fund	\$.700
Pari-Mutuel Fund	\$.050
Southern University Ag Center Fund Equine Health Studies Program Fund	\$.750 \$.750
Fireman Training Fund	\$ 2.9
Two Percent Fire Insurance Fund	\$.210
Louisiana Educational Quality Support Fund Proprietary School Fund	\$ 36.0 \$.400
WorkForce Rapid Response Fund	\$ 10.0
Overcollections Fund	<u>\$ 4.6</u>
TOTAL	<u>\$ 138.3</u>

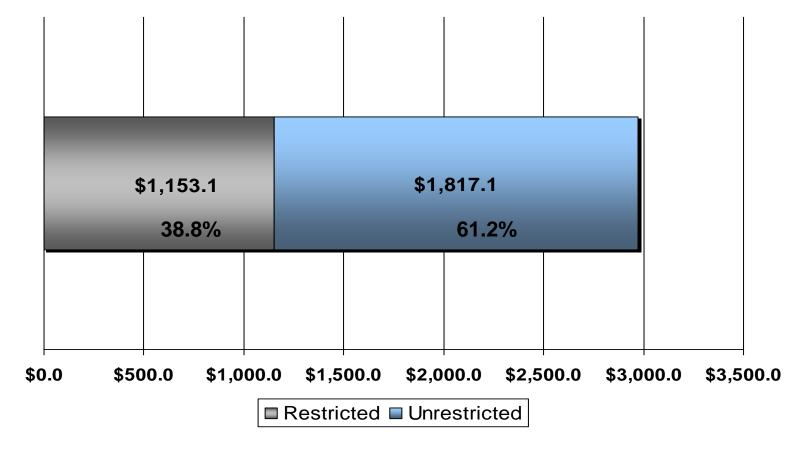




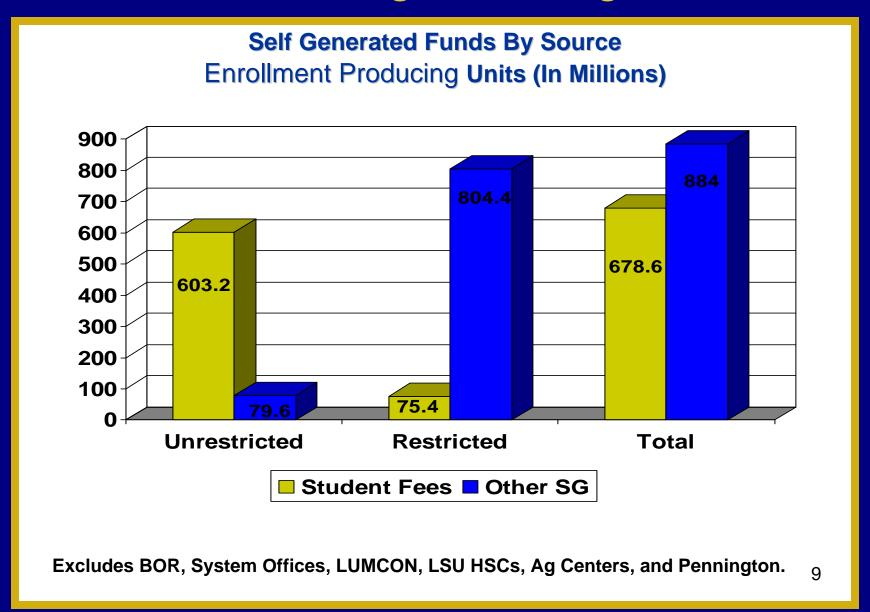
LSU System • SU System • UL System • LCTC System







Excludes BOR, System Offices, LUMCON, LSU HSCs, Ag Centers, and Pennington.



Unrestricted Operating Budgets by Type of Institutions

	State General Fund	Total Statutory Dedicated Funds	Total State
Four Year Institutions	\$844,727,572	\$40,126,032	\$884,853,604
Percent of Total	62%	45%	61%
Two Year Institutions	\$204,402,977	\$7,603,825	\$212,006,802
Percent of Total	15%	8%	15%
Specialized Institutions	\$322,069,936	\$41,776,921	\$363,846,857
Percent of Total	23%	47%	25%
Totals Excluding Boards and Stand Alone Hospitals	\$1,371,200,485	\$89,506,778	\$1,460,707,263 10

• LSU System • SU System • UL System • LCTC System

LSU System	Sta	te General Fund	Total Statutory Dedicated Funds		Total State	Self-Generated Funds		Interagency Transfer	Federal	Total Appropriations		
LSU Board of Supervisors	\$	10,192,973	\$ 470,000	\$	10,662,973	\$	-	\$ -	\$ -	\$ 10,662,973		
LSU - Baton Rouge	\$	234,683,574	\$ 15,320,630	\$	250,004,204	\$	190,537,234	\$ 10,734,388	\$ -	\$ 451,275,826		
LSU - Alexandria	\$	12,666,528	\$ 331,247	\$	12,997,775	\$	8,050,704	\$ -	\$ -	\$ 21,048,479		
University of New Orleans	\$	70,884,436	\$ 3,156,581	\$	74,041,017	\$	50,678,019	\$ -	\$ -	\$ 124,719,036		
LSU Health Science Center - New Orleans	\$	117,958,535	\$ 22,594,995	\$	140,553,530	\$	20,299,508	\$ 39,169,464	\$ -	\$ 200,022,502		
LSU Health Science Center - Shreveport	\$	76,222,728	\$ 10,145,077	\$	86,367,805	\$	54,034,104	\$ 233,825,128	\$ 49,466,921	\$ 423,693,958		
E.A. Conway Medical Center	\$	13,290,934	\$ -	\$	13,290,934	\$	1,636,520	\$ 67,842,647	\$ 6,925,284	\$ 89,695,385		
Huey P. Long Medical Center	\$	14,404,067	\$ -	\$	14,404,067	\$	1,330,426	\$ 40,336,977	\$ 4,547,674	\$ 60,619,144		
LSU - Eunice	\$	8,660,477	\$ 308,308	\$	8,968,785	\$	5,071,489	\$ -	\$ -	\$ 14,040,274		
LSU - Shreveport	\$	18,074,889	\$ 979,650	\$	19,054,539	\$	13,276,974	\$ -	\$ -	\$ 32,331,513		
LSU Agricultural Center	\$	86,835,525	\$ 6,311,536	\$	93,147,061	\$	6,267,967	\$ -	\$ 13,018,275	\$ 112,433,303		
Paul M. Hebert Law Center	\$	10,070,297	\$ 492,457	\$	10,562,754	\$	10,069,012	\$ -	\$ -	\$ 20,631,766		
Pennington Biomedical Research Center	\$	16,208,781	\$ 116,272	\$	16,325,053	\$	825,561	\$ -	\$ -	\$ 17,150,614		
Total LSU System	\$	690,153,744	\$ 60,226,753	\$	750,380,497	\$	362,077,518	\$ 391,908,604	\$ 73,958,154	\$ 1,578,324,773		

Southern System	State	State General Fund		otal Statutory dicated Funds	Total State	Self-Generated Funds		Interagency Transfer		Federal		Total Appropriations	
Southern University Board of Supervisors	\$	3,674,332	\$	-	\$ 3,674,332	\$	-	\$	-	\$	-	\$	3,674,332
Southern University - Baton Rouge	\$	52,978,113	\$	2,290,693	\$ 55,268,806	\$	35,285,084	\$ 2,181,	188	\$	-	\$	92,735,078
Southern University - Law Center	\$	7,453,017	\$	250,080	\$ 7,703,097	\$	3,507,770	\$	-	\$	-	\$	11,210,867
Southern University Agricultural	\$	4,142,508	\$	1,818,645	\$ 5,961,153	\$	-	\$	-	\$3,03	6,211	\$	8,997,364
Southern University - New Orleans	\$	15,614,957	\$	704,766	\$ 16,319,723	\$	6,208,854	\$	-	\$	-	\$	22,528,577
Southern University - Shreveport	\$	8,389,193	\$	584,343	\$ 8,973,536	\$	4,545,150	\$	-	\$	-	\$	13,518,686
Total Southern University System	\$	92,252,120	\$	5,648,527	\$ 97,900,647	\$	49,546,858	\$ 2,181,	188	\$3,03	6,211	\$	152,664,904

U of L System	Sta	te General Fund	Total Statutory Dedicated Funds		Total State	S	elf-Generated Funds		eragency ransfer	Federal		Total Appropriations		
U of L Board of Supervisors	\$	9,170,565	\$	_	\$ 9,170,565	\$	1,150,000	\$	36,000	\$	_	\$	10,356,565	
Nicholls State University	\$	34,566,737	\$	1,381,237	\$ 35,947,974	\$	23,881,523	\$	30,000	\$	_	¢	59,829,497	
Grambling State University	\$	30,542,054	\$	1,288,847	\$ 31,830,901	\$	25,912,567	\$	-	\$	-	φ	57,743,468	
,	\$, ,	\$ \$, ,	\$ 62,861,537	\$ \$, ,	\$ \$	-	Ф \$	-	φ	104,172,154	
Louisiana Tech University	·	60,422,121		2,439,416		\$ \$	41,310,617		-	·	-	T	, ,	
McNeese State University	\$	43,151,016	\$	2,276,180	\$ 45,427,196	·	27,232,488	\$	-	\$	-	\$ \$	72,659,684	
University of Louisiana - Monroe	\$	54,704,538	\$	2,427,892	\$ 57,132,430	\$	31,037,115	\$	74.000	\$	-	Þ	88,169,545	
Northwestern State University	\$	48,046,912	\$	1,611,354	\$ 49,658,266	\$	30,021,014	\$	74,923	\$	-	Þ	79,754,203	
Southeastern Louisiana University	\$	76,787,036	\$	2,553,395	\$ 79,340,431	\$	48,292,680	\$	-	\$	-	\$	127,633,111	
University of Louisiana - Lafayette	\$	91,583,609	\$	3,364,144	\$ 94,947,753	\$	50,982,547		6,200,000	\$	-	\$	152,130,300	
Total U of L System	\$	448,974,588	\$	17,342,465	\$ 466,317,053	\$	279,820,551	\$ (5,310,923	\$	-	\$	752,448,527	

LCTC System	Star	te General Fund	otal Statutory dicated Funds	Total State	Se	elf-Generated Funds	agency ansfer	Federal	Α	Total ppropriations
LCTCS Board of Supervisors	\$	4,536,397	\$ 10,100,000	\$ 14,636,397	\$	-	\$ -	\$ -	\$	14,636,397
Baton Rouge Community College	\$	20,914,069	\$ 264,392	\$ 21,178,461	\$	10,071,111	\$ -	\$ -	\$	31,249,572
Delgado Community College	\$	41,677,810	\$ 1,742,059	\$ 43,419,869	\$	27,336,998	\$ -	\$ -	\$	70,756,867
Nunez Community College	\$	5,216,950	\$ 206,235	\$ 5,423,185	\$	2,929,614	\$ -	\$ -	\$	8,352,799
Bossier Parish Community College	\$	15,355,749	\$ 410,941	\$ 15,766,690	\$	7,773,287	\$ -	\$ -	\$	23,539,977
South Louisiana Community College	\$	7,587,681	\$ 52,917	\$ 7,640,598	\$	4,300,000	\$ -	\$ -	\$	11,940,598
River Parishes Community College	\$	3,209,060	\$ 34,541	\$ 3,243,601	\$	1,481,340	\$ -	\$ -	\$	4,724,941
Louisiana Delta Community College	\$	4,428,505	\$ 19,263	\$ 4,447,768	\$	2,166,887	\$ -	\$ -	\$	6,614,655
Louisiana Technical College	\$	76,198,019	\$ 3,292,996	\$ 79,491,015	\$	13,000,000	\$ -	\$ -	\$	92,491,015
Sowela Technical Community College	\$	7,916,689	\$ 562,715	\$ 8,479,404	\$	2,990,980	\$ -	\$ -	\$	11,470,384
L.E. Fletcher Technical Community College	\$	4,848,775	\$ 125,115	\$ 4,973,890	\$	1,599,890	\$ -	\$ -	\$	6,573,780
Total LCTC System	\$	191,889,704	\$ 16,811,174	\$ 208,700,878	\$	73,650,107	\$ -	\$ -	\$	282,350,985



• LSU System • SU System • UL System • LCTC System